SYSTEM-OF-SYSTEMS SITUATIONAL AWARENESS EFFECTIVENESS USING AHP

Rahim Jassemi-Zargani Fredrick Lichacz Nathan Kashyap Defence Research & Development Canada – Ottawa Space & ISR Application Section/ISR Concept & Integration Group 3701 Carling Avenue, Ottawa, Ontario, Canada K1A 0Z4, CANADA rahim.jassemi@drdc-rddc.gc.ca / fred.lichacz@drdc-rddc.gc.ca / nathan.kashyap@drdcrddc.gc.ca

ABSTRACT

The integration of system-of-systems (SoS) data into shared situational awareness (SA) involves a complex interplay between a collection of sensors, network architectures and exploitation capability. To achieve the desired level of SA (i.e., information superiority) and improve the sense-to-act cycle requires an environment that is agile, interoperable, robust and efficient. To that end, this paper presents an integration concept evaluation methodology based on an Analytical Hierarchy Process (AHP) that uses technical and cognitive elements to assess the degree to which a system-of-systems concept can facilitate shared SA.

Keywords: Situational Awareness, System-of-Systems, Performance Evaluation, Decision Making, AHP.

1. Introduction

Technology is a key driver in achieving capabilities which involves the exploitation of data, dissemination of information and better decision making. In evaluating technological capabilities, the physical system as well as the service providing the transfer of information in the framework must be considered. However, a complete evaluation of the SoS concept's ability to facilitate SA cannot end with the technology alone. The technology does not work in isolation but must interface with human operators. As such, there are human factors (HF) elements that need to be evaluated within the performance of the service providing the data (i.e., imagery, positions) and the capabilities of the sensor platform producing the data for the service. Accordingly, a complete evaluation of the SoS concept sability to meet the needs of the user; that is the operators' perception of how well the SoS concept facilitates their decision-making ability. The following section and subsections of this paper will present the proposed SoS concept evaluation process based on SA effectiveness.

1

2. SoS SA Concept Evaluations

The challenge for a SoS concept evaluation process is to develop efficient and reliable methodologies and metrics to accurately evaluate the concept's operational effectiveness. This paper presents a method that has been developed to evaluate the SA effectiveness based on an Analytical Hierarchical Process (AHP) [1]. Moreover, the approach taken for evaluating and assessing SA through metric evaluation has potential applications for procuring and deploying any SoS concept. The use of scenarios can be applied to perform the evaluation of SA based on a SoS capability. Sets of metrics have been identified in this process, one based on a scenario and the other being scenario independent. This process relies on a hierarchical decomposition of the objectives into lower-level measures of performance (MOPs). The MOPs are combined using weights obtained through subject matter experts' evaluation of their relative importance. The process for evaluation is shown conceptually in Figure 1. The evaluation assesses the relative performance of a SoS using selected metrics to evaluate how well mission requirements are being met.

3. Hierarchical Evaluation Process

The first step in the hierarchical evaluation process is to decompose the mission requirements into one or more essential elements or factors. For example, the mission requirement could assess a situation within an area of responsibility; both technical and HF criteria are used in the evaluation process.

3.1 Technical and Human Factors Criteria

The technical scenario's dependent and independent elements that relate to measuring or assessing the capabilities of the physical system are listed in Table 1. The scenario dependent elements are dynamic elements that change based on scenario. In contrast, independent elements are more systems related general capabilities. For every case or concept, the dependent elements play a more important role than the independent elements, because not every concept works the best for any scenario.

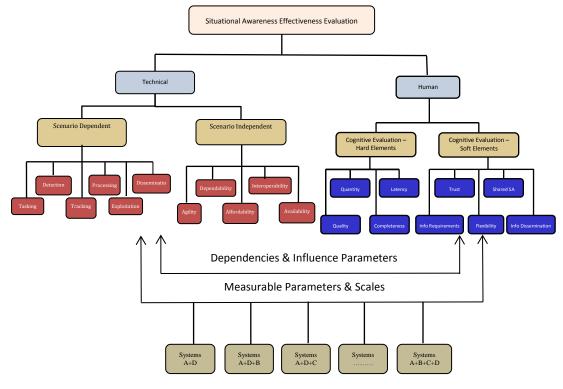
The HF component of this evaluation focuses on the operators' perceptions of the effectiveness of the SoS concept. This cognitive evaluation is divided into hard and soft elements (see Table 1). The hard elements pertain to the operators' perception of the quality, quantity, completeness, and latency of the data they receive from the systems. The soft elements pertain to meta-cognitive aspects of the decision-making process. As such, this part of the evaluation will assess the operators' trust in the system, their views on whether the system can meet the information requirements to produce the desired level of SA, and how well the concept facilitates efficient dissemination of information.

3.2 Influence Diagram

To evaluate SoS concepts, an aggregation methodology is used where criteria and MOPs are grouped together. The aggregation of both sets of metrics are applied and compared using a multi-decision criteria process called AHP to assess the degree to which a SoS concept can facilitate shared SA. The influence diagram was developed based on HF and technical criteria and sub-criteria (see Figure 1).

Table 1. Technical and Human Factor Criteria								
Technical	Human Factor							
Scenario Dependent	Cognitive- Hard Elements							
Tasking	Quality							
Detection	Quantity							
Tracking	Latency							
Processing	Completeness							
Exploitation								
Dissemination								
Scenario Independent	Cognitive- Soft Elements							
Agility	Info Requirements							
Dependability	Trust							
Affordability	Flexibility							
Interoperability	Shared SA							
Availability	Info Dissemination							

Table 1. Technical and Human Factor Criteria



Alternatives

Figure 1. Situational Awareness Effectiveness Evaluation Influence Diagram

International Symposium on the Analytic Hierarchy Process

3.3 Evaluation Process

The evaluation process was conducted in two steps: first, the technical merit is evaluated and then feedback is provided until the technical merits are achieved. The second step for the SoS concept evaluation is based on HF (see Figure 2). The outcome of HF evaluation will be feedback provided to the technical level in order to adjust or restructure the SoS concepts until the both the technical and HF SoS concept can satisfy all of the merits requirements. The comparison between technical and human factor outcomes will be evaluated using the RMSE. Minimizing the RSME value will present the confirmation of technical evaluation.

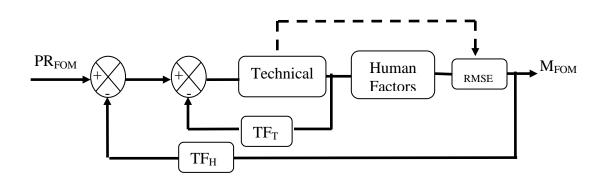


Figure 2. SoS Performance Process

Where:

- $PR_{FOM} =$ Performance Requirements FOM
- FOM = Figures of Merits
- $M_{FOM} =$ Measured FOM
- TF_T = Transfer Function (Technical)
- $TF_{HF} =$ Transfer Function (Human Factor)
- RMSE = Root Mean Square Error

The evaluation process will be applied to system and SOS levels. In this paper, the evaluation used at system level first, then based on result, concept of SOS will be developed and evaluated.

4. Analytical Hierarchy Process (AHP)

The SoS evaluation is conducted based on the Analytical Hierarchy Process [1]. The calculation of overall evaluation (S_i) is conducted based on the following equation established from the influence diagram in Figure 1 [2].

$$s_i = \sum_{j=1}^m \sum_{k=1}^n C_{i.j.k} w_s$$

Where:

- $i = 0 \dots P$ (P = total number of SoS concepts/Alternatives)
- $j = 1 \dots m$ (m = total number of criteria)
- $k = 1 \dots n$ (n = total number of sub-criteria for each criteria)
- $C_{i,j,k}$ = Performance score of each sub-criteria from Table 4.
- w_c = Weight for each criteria from Table 3.

5. SA Results and Analysis

By applying the AHP process, the creation of the comparison matrix for technical and human factors was developed by subject matter experts (SME) (see Table 2).

	Table 2. Comparison matrix for technical and numan factor criteria													
	Technical													
		Tasking	Detection	Tracking	Processing	Exploitation	Dissemination			Agility	Dependability	Affordability	Interoperability	Availability
	Tasking	1	0.5	0.33	0.33	0.14	1.0	Scenario Independent	Agility	1.0	2.0	1.0	1.0	0.5
a o	Detection	2.0	1.0	0.50	0.50	0.20	2.0		Dependability	0.5	1.0	0.5	0.5	0.5
Scenario	Tracking	2.0	1.0	1.00	1.00	0.50	3.0		Affordability	1.0	2.0	1.0	2.0	1.0
Scel	Processing	3.0	2.0	1.00	1.00	0.50	3.0		Interoperability	1.0	2.0	0.5	1.0	2.0
	Exploitation	7.0	5.0	2.00	2.00	1.00	7.0		Availability	2.0	2.0	1.0	0.5	1.0
	Dissemination	1.0	0.5	0.33	0.33	0.14	1.0							
	Human Factor													
		Quality	Quantity	Latency	Completeness					Info Requirements	Trust	Flexibility	Shared SA	Info Dissemination
Hard	Quality	1.0	2.0	1.0	2.0			Cognitive Evaluation- Soft Elements	Info Requirements	1.0	1.0	2.0	1.0	2.0
	Quantity	0.5	1.0	2.0	0.5				Trust	1.0	1.0	2.0	2.0	4.0
	Latency	1.0	0.5	1.0	0.5				Flexibility	0.5	0.5	1.0	2.0	1.0
Cognitive Evaluation	Completeness	0.5	2.0	2.0	1.0				Shared SA	1.0	0.5	0.5	1.0	2.0
								Cog Eva Ela:	Info Dissemination	0.5	0.25	1.0	0.5	1.0

Table 2. Comparison matrix for technical and human factor criteria

Based on the comparison matrix, the measured level weights have been calculated within a consistency threshold of 10%. The weights for measured level criteria are shown in Table 3. The weights for sub-criteria are selected by user.

Table	5. The weights	of each c	riteria and sub-cr	neria
Criteria	Sub-Criteria	Weights	Measured level-	Weights
		_	Criteria	_
			Tasking	0.058
			Detection	0.100
	Scenario		Tracking	0.187
	Dependent		Processing	0.187
		.6	Exploitation	0.410
Technical			Dissemination	0.058
			Agility	0.191
			Dependability	0.105
	Scenario		Affordability	0.251
	Independent	.4	Interoperability	0.226
			Availability	0.227
	Cognitive		Quality	0.341
	Evaluation- Hard		Quantity	0.202
Human Factor	Elements	_	Latency	0.179
		.5	Completeness	0.278
			Info Requirements	0.244
	Cognitive		Trust	0.315
	Evaluation- Soft Elements	_	Flexibility	0.168
	Elements	.5	Shared SA	0.167
			Info Dissemination	0.107

Table 3. The weights of each criteria and sub-criteria

The measurements at system level have been shown in Table 4, and based on these measurements and the weights from Tables 3, the performance of each system been computed. The results are shown in Figure 3. The measurement for system-of-systems also been collected and analyzed and the results are shown in Figure 4

Table 4. Performance measurements												
	Technical											
	Systems	А	в	С	D			А	В	С	D	
	Tasking	0.32	0.26	0.16	0.26		Agility	0.16	0.24	0.24	0.36	
e Ħ	Detection	0.37	0.16	0.21	0.26	Scenario Independent	Dependability	0.25	0.29	0.21	0.25	
Scenario Dependent	Tracking	0.45	0.20	0.15	0.20		Affordability	0.38	0.14	0.14	0.33	
cen	Processing	0.30	0.22	0.22	0.26		Interoperability	0.28	0.24	0.24	0.24	
Dos	Exploitation	0.37	0.19	0.19	0.26		Availability	0.23	0.27	0.15	0.35	
	Dissemination	0.28	0.24	0.32	0.16							
	Human Factor											
		А	В	С	D			А	В	С	D	
р						ft	Info					
Hard	Quality	0.26	0.26	0.21	0.26	Cognitive Evaluation- Soft Elements	Requirements	0.26	0.23	0.29	0.23	
	Quantity	0.19	0.29	0.24	0.29		Trust	0.22	0.22	0.30	0.26	
Cognitive Evaluation-	Latency	0.38	0.19	0.24	0.19		Flexibility	0.26	0.22	0.26	0.26	
	Completeness	0.19	0.23	0.27	0.31		Shared SA	0.33	0.25	0.21	0.21	
							Info Dissemination	0.24	0.28	0.20	0.28	

 Table 4. Performance measurements

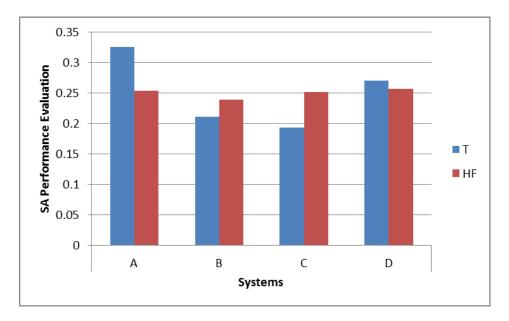


Figure 3. System level evaluation (T for Technical, HF for Human Factor)

Root Mean Square Error (RMSE) was computed for comparison between technical and human factor evaluation. The lower RSME is indication of validation of technical performance evaluation by human factor evaluation.

$$RMSE = \sqrt{\frac{\sum_{i=1}^{n} (HF_i - T_i)^2}{n}}$$

The RMSE value for system based evaluation between the technical and an HF result was 0.0488. This value shows the consistency between the technical and HF evaluations, which is acceptable value (<10%) to proceed to SoS level evaluation.

Based on the system level evaluation, systems A and D performance better than the other two systems; therefore, the system A and D will be considered as the base system for all the SoS concepts developed. The following SoS concepts were selected and evaluated, with the results shown in Figure 4. The RSME for SoS evaluation was 0.0538, which again shows close outcome between the two methods of evaluation.

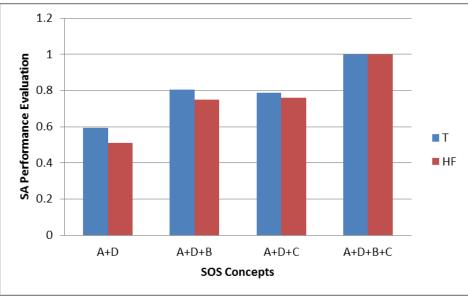


Figure 4. System-of-Systems level evaluation

6. Conclusions

This paper presented a methodology based on AHP to evaluate SoS SA concept effectiveness using both technical and HF criteria that are complimentary in nature. An evaluation process is conducted based on technical and human factors with feedback to ensure mission requirements are met. The system level evaluation is applied using the AHP and those results are used in the SoS evaluation. Although the importance of each of the technical and HF criteria towards the overall evaluation of the SoS concept will be weighted based on the context within which the SoS concept is being evaluated, each type of assessment represents a quality control check on the other assessment thereby providing a more robust and precise assessment of the SoS concept than if these criteria isolated.

7. Key References

Saaty, T.L. (1995), Decision Making for Leaders: The Analytic Hierarchy Process for Decisions in a Complex World. RWS Publications, Pittsburgh, PA, USA.

Jassemi-Zargani, R., Kashyap, N. (2013), Assessing Systems of Systems' Performance Using a Hierarchical Evaluation Process, ISAHP2013, Kuala Lumpur, Malaysia.