

ENHANCING ADOPTION OF EWALLET TRANSACTIONS AMONG CUSTOMERS AND SMES IN KLANG VALLEY, MALAYSIA

RAJAN AMALOO SIVANANTHAM

0

G1639343

UNDER THE SUPERVISION OF PROFESSOR DR. RAFIKUL ISLAM

DBA 7990 17/6/2020

Introduction

• When companies enter electronic commerce, choosing an electronic payment (e-wallet) system that will work well with the way they run their business, which is both popular and safe, is a major concern.

 In this paper, after examining different e-wallet systems in Klang Vallet, Malaysia, we identify assessment criteria based on previous researches and interview with experts. Then, using analytic hierarchy process (AHP) we prioritize e-wallet systems in Klang Vallet, Malaysia based on experts opinions.

Problem Statement

- To execute the omni channel retail management, 8excite's needs to do system integration with E-Wallet service providers in Malaysia. The cost of system integration is very expensive approx. cost up to RM1million and also in terms of cyber security and customer Personal Data Protection Act (PDPA), 8excite's needs to work with the best E-Wallet service provider in Malaysia.
- In Malaysia there are 37 companies providing E-Wallet service , among the 37 E-Wallet service provider the top E-Wallet service provider in Malaysia are Grabpay, Boost, Touch N Go, Lazada Wallet and Samsung Pay.
- This project paper will assist 8excite to make decision on to choose the best E-Wallet service provider in Malaysia.

Chapter 1 : Research Question

This paper addresses the following research questions:

 What are common e-wallet methods in Klang Valley, Malaysia?

2. Which criteria exist for evaluation of eWallet systems?

3. What is the ranking of eWallet systems?

Scope of Study

 This consultancy project aims to determine a set of criteria required to systematically select the best eWallet in Klang Valley, Malaysia.

 The study is limited to 8excite Sdn Bhd and covers its present operation Only those experiences with E-Wallet operation were selected and evaluated for the selection process.

Significance of Study

- 8excite Sdn Bhd is in the process increasing its customer redemptions to 90% as current redemptions at 50%.
- Therefore, as part of this project, recommendations concerning which E-Wallet service provider will assist 8excite Sdn Bhd in increasing their customer redemptions to 90%, will also be addressed.

Chapter 2 : What is an eWallet?

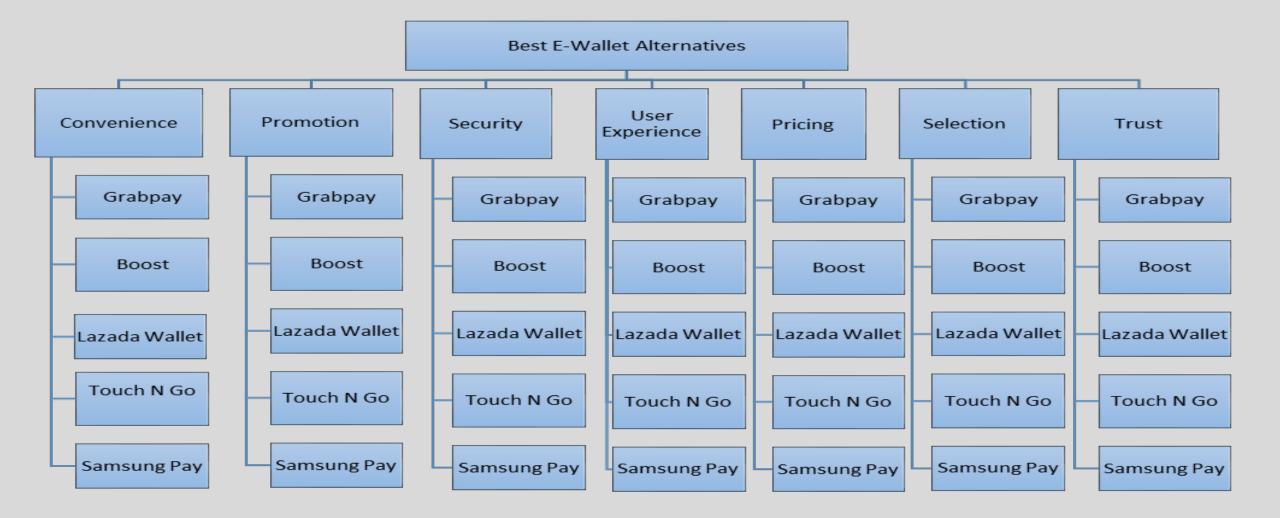


KPMG,2018

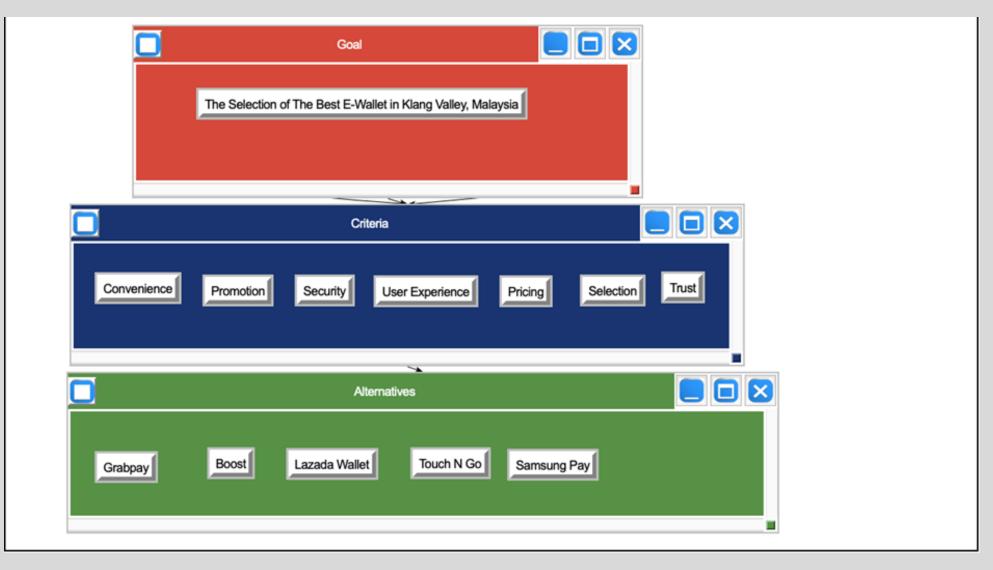
The list of Criteria For Best eWallet Performance Evaluation

Criteria	Meaning
1. Convenience	Convenience refers to the extent to which a customer feels that the web site is simple, intuitive, and user friendly. (Zaki, Chief Operating Officer,8excite.Sdn.Bhd) Accessibility of information and simplicity of the transaction processes are important antecedents to the successful completion of transactions. (Zaki, Chief Operating Officer,8excite.Sdn.Bhd) Enabling consumers to search for information easily and making the information readily accessible and visible. (Zaki, Chief Operating Officer,8excite.Sdn.Bhd)
2. Promotion	Cash Back Promotion, Rebate Promotion, Promo Code, Discount, when using E-Wallets as payment option. (Zaki, Chief Operating Officer, 8 excite. Sdn. Bhd)
3. Security	In the form of keeping customers safe from an invasion of their privacy, affects trust and satisfaction. (Zaki, Chief Operating Officer, Sexcite.Sdn.Bhd) Carefully weigh the benefits of customization allowed by data collection against psychological costs to customers. (Zaki, Chief Operating Officer, Sexcite.Sdn.Bhd)
4.User Experience	Site makes use of the service effortless, and the small positive impact may depend on tolerance zones. (Zaki, Chief Operating Officer,8excite.Sdn.Bhd)
5.Pricing	Transaction fees, service fees for using the E-Wallet as a payment option (Zaki, Chief Operating Officer,8excite.Sdn.Bhd)
6. Selection	Offer a wider range of product categories and a greater variety of products within any given category. (Zaki, Chief Operating Officer.&excite.Sdn.Bhd) The customer has seamless access to the entire range of products carried by the alliance from the e-retailer's website. (Zaki, Chief Operating Officer,&excite.Sdn.Bhd)
7.Trust	The degree of confidence customers have in online exchanges, or in the online exchange channel. Online trust includes consumer perception of how the website would deliver on expectation, how believable the website's information is, and the level of confidence in site channel. (Zaki, Chief Operating Officer,8excite.Sdn.Bhd)

The Decision Hierarchy of Selection The Best eWallet in Klang Valley, Malaysia



Decision hierarchy for best eWallet in Klang Valley, Malaysia. (Source: Super Decision Tool)



CRITERIA NODE COMPARISONS : PCM for Criteria

PCM for Criteria

	CON	PRO	SEC	UEX	PRI	SEL	TRU
			020	0 EA		022	
CON	1	5	1	1	з	з	1/5
PRO	1/5	1	1	1	1	1/3	1/5
SEC	1	1	1	1	1	1/3	1/5
UEX	1	1	1	1	1	1/3	1/5
PRI	1/3	1	1	1	1	1/3	1/5
SEL	1/3	в	в	з	м	1	1/5
TRU	5	5	5	5	5	5	1

2.1	Node comparisons with respect to The Selection of The~								
	Graphical Verbal	Matrix Questionnaire Direct							
Convenience	0.05083	This is the direct data input area. Type in new direct data here, and/or							
Pricing	0.03432	Click the invert box invert priorities for this							
Promotion	0.14639	direct data.							
Security	0.01886	NOTE: Any changes made in direct data take							
Selection	0.2389	efffect immediately and overwrite pre-existing data inputted in the							
Trust	0.07351	other modes.							
User Experience	0.43717								

Figure 4: Node comparison with respect to the criteria The Selection of The Best E-Wallet in Klang, Valley, Malaysia, highly scored criteria is User Experience with 0.43717.

ALTERNATIVE NODE COMPARISONS : PCM for Selection

PCM for Selection

SEL	GP	BT	LW	TNG	SP
GP	1	0.78	0.33	0.98	0.28
BT	7/9	1	0.33	0.98	0.28
LW	1/3	1/3	1	0.98	0.28
TNG	1	1	1	1.00	0.28
SP	2/7	2/7	2/7	2/7	1.00

	Graphical		Matrix	Questionnaire	Direct	1
	Graphical	verbai				
Boost	0.19384			is the direct data in new direct data		
Grabpay	0.10803		Click the invert box invert priorities for this			
Lazada Wallet	0.37986			direct data.		
Samsung Pay	0.26307		NOTE: Any changes made in direct data tak efffect immediately and overwrite pre-existing data inputted in the			
Touch N Go	0.05521					
				other modes.	-	

Figure 5: Node comparison with respect to Selection, the highest scored alternatives is Lazada Wallet with 0.37986.

ALTERNATIVE NODE COMPARISONS : PCM for Trust

PCM for Trust

TRU	GP	BT	LW	TNG	SP
GP	1.00	0.71	0.70	0.63	0.58
BT	5/7	1	0.70	0.63	0.58
LW	2/3	2/3	1	0.63	0.58
TNG	5/8	5/8	5/8	1	0.58
SP	4/7	4/7	4/7	4/7	1.00

	Node comparisons with respect to Trust									
	Graphical Ve	rbal Matrix Questionnaire Direct								
Boost	0.19302	This is the direct data input area.								
Grabpay	0.20628	Type in new direct data here, and/or Click the invert box invert priorities for this								
Lazada Wallet	0.35349	direct data.								
Samsung Pay	0.22534	NOTE: Any changes made in direct data take								
Touch N Go	0.02187	efffect immediately and overwrite pre-existing data inputted in the								
		other modes.								

Figure 6: Node Comparison with the respect to Trust, the highest scored alternatives is Lazada Wallet with 0.35349.

ALTERNATIVE NODE COMPARISONS : PCM for User Experience

PCM for User Experience

UEX	GP	BT	LW	TNG	SP
GP	1	0.50	0.33	1.00	0.22
BT	1/2	1	0.33	1.00	0.22
LW	1/3	1/3	1	1.00	0.22
TNG	1	1	1	1	0.22
SP	2/9	2/9	2/9	2/9	1.00

Verbal

Node comparisons with respect to User Experience

		Graphical	verbal
Boost	0.37	23	
Grabpay	0.06	787	
Lazada Wallet	0.12	963	
Samsung Pay	0.22	225	
Touch N Go	0.20	795	

Graphical

Matrix Question

Questionnaire Direct

This is the direct data input area. Type in new direct data here, and/or Click the invert box invert priorities for this direct data.

NOTE: Any changes made in direct data take efffect immediately and overwrite pre-existing data inputted in the other modes.

Figure 7: Node Comparison with the respect to User Experience, the highest scored alternatives is Boost with 0.3723.

ALTERNATIVE NODE COMPARISONS : PCM for Security

PCM for Security

SEC	GP	BT	LW	TNG	SP
GP	1	1.07	0.39	0.95	0.49
BT	1	1	0.39	0.95	0.49
LW	2/5	2/5	1	0.95	0.49
TNG	1	1	1	1	0.49
SP	1/2	1/2	1/2	1/2	1.00

Node comparisons with respect to Security									
	Graphical	Verbal	Matrix	Questionnaire	Direct				
Boost	0.10068			is the direct data					
Grabpay	0.11227		Type in new direct data here, and/or Click the invert box invert priorities for this						
Lazada Wallet	0.1427		direct data.						
Samsung Pay	0.46482		NOTE: Any changes made in direct data tal efffect immediately and overwrite pre-existing data inputted in the						
Touch N Go	0.17953								
				other modes.					

Figure 8: Node Comparison with the respect to Security, the highest scored alternatives is Samsung Bgy, with 0.46482.

ALTERNATIVE NODE COMPARISONS : PCM for Pricing

PCM for Pricing

PRI	GP	BT	LW	TNG	SP
GP	1	0.87	0.67	1.19	0.24
BT	7/8	1	0.67	1.19	0.24
LW	2/3	2/3	1	1.19	0.24
TNG	1 1/5	1 1/5	1 1/5	1	0.24
SP	1/4	1/4	1/4	1/4	1.00

	Graphical	Verbal	Matrix	Questionnaire	Direct			
Boost	ost 0.14412			This is the direct data input area.				
Grabpay			Type in new direct data here, and/or Click the invert box invert priorities for this					
Lazada Wallet				direct data.				
Samsung Pay			NOTE: Any changes made in direct data take					
Touch N Go	0.06772			efffect immediately and overwrite pre-existing data inputted in the				
Touch N Go	0.06772			pre-existing data inputted in the other modes.				

Figure 9: Node Comparison with the respect to Pricing, the highest scored alternatives is Samsung Pgy, with 0.54449.

ALTERNATIVE NODE COMPARISONS : PCM for Convenience

PCM for Convenience

CON	GP	BT	LW	TNG	SP
GP	1.00	0.87	0.67	1.19	0.24
BT	7/8	1.00	0.29	0.67	0.17
LW	2/3	2/7	1.00	0.67	0.17
TNG	1 1/5	2/3	2/3	1.00	0.17
SP	1/4	1/6	1/6	0.17	1.00

Node comparisons with respect to Convenience								
	Graphical	Verbal	Matrix	Questionnaire	Direct			

Boost	0.23357
Grabpay	0.23843
Lazada Wallet	0.14542
Samsung Pay	0.32624
Touch N Go	0.05634

This is the direct data input area. Type in new direct data here, and/or Click the invert box invert priorities for this direct data.

NOTE: Any changes made in direct data take efffect immediately and overwrite pre-existing data inputted in the other modes.

Figure 10: Node Comparison with the respect to Convenience, the highest scored alternatives is Samsung Pay, with 0.32624.

Overall Synthesized Alternatives





Name	Graphic	Ideals	Normals	Raw
Boost		0.264683	0.144117	0.072059
Grabpay		0.175602	0.095613	0.047807
Lazada Wallet		0.271925	0.148060	0.074030
Samsung Pay		1.000000	0.544490	0.272245
Touch N Go		0.124371	0.067719	0.033859

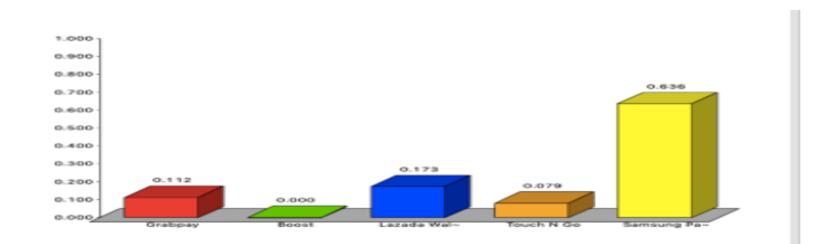


Figure 11: Overall Synthesized priorities for the alternatives goes to Samsung Pay with normal value of 0.544490.

Alternative Rankings

Alternative Rankings

Graphic	Alternatives	Total	Normal	Ideal	Ranking
	Boost	0.0721	0.1441	0.2647	3
	Grabpay	0.0478	0.0956	0.1756	4
	Lazada Wallet	0.0740	0.1481	0.2719	2
	Samsung Pay	0.2722	0.5445	1.0000	1
	Touch N Go	0.0339	0.0677	0.1244	5

Figure 12: Alternative ranking for the selection of the best E-Wallet in Klong Valley, Malaysia. Rank No.1 goes to Samsung Pay.



Garden of Knowledge and Virtue

(D) en

THANK YOU